

Overcurrent

The term "overcurrent" refers to abnormal current flow higher than the normal value of current flow in an electrical circuit. Uncorrected "overcurrent" can cause serious safety hazards and costly damage to electrical equipment and property.

Fuses and most circuit breakers are installed in electrical circuits to open and stop the flow of "overcurrent".

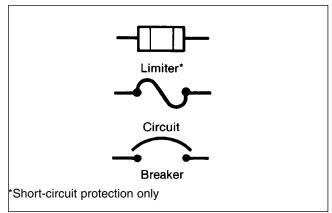
Fuses and typical circuit breakers respond and open for both low and high values of overcurrent flow. "Limiters" and "magnetic only" circuit breakers respond only to high values of overcurrent flow.

There are three basic types of current flow in an electrical circuit:

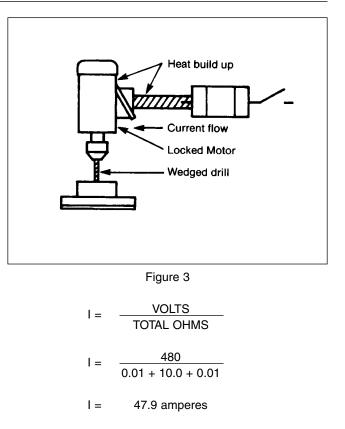
- 1. Normal intended current flow to operate electrical equipment.
- 2. Abnormal overcurrent flow with a value of up to 10 times normal current flow. This is known as an "overload".
- 3. Abnormal overcurrent flow with a value more than 10 times the normal current flow is known as "short-circuit" or "fault" current flow.

Unless otherwise noted, current (amperes) and voltage (volts) are alternating current/voltage RMS values as read on an ammeter or voltmeter. The alternating frequency is 60Hz (cycles per second). Impedance is a combination of resistance and inductive reactance and is expressed in units of ohms.

Overcurrent Protection Device Symbols...



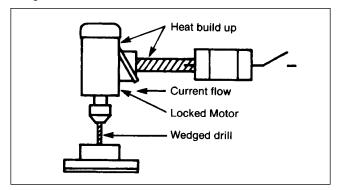
Ohm's Law is used to find the value of **normal** current flow in the simple circuit illustration. (See Figure 3)



The Figure 3 value of "**overload**" current may be up to about 10 times the normal current value of 47.9 amperes.

Overload example:

Imagine working at a drill press. Suddenly, the drill becomes wedged in a steel block.



Instead of continuing to draw normal motor load current, the locked drill motor shaft causes the motor to draw "Locked Rotor Current" which is about six times the normal load current.

Damage may be serious unless the overcurrent protection device opens in time to prevent damage.

EDISON Multi-Purpose, dual element fuses, properly sized, provide excellent protection for similar applications.



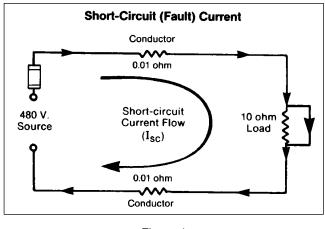


Figure 4

Figure 4 is identical to Figure 3 except a short-circuit fault has been shown that by-passes the impedance of the load of 10 ohms. The only impedance remaining to oppose the flow of current is 0.02 ohms which is the total impedance of the conductors. Short-circuit current now flows around the load as shown by the arrow in the heavy line.

The value of **short-circuit current** flow for this simple illustration is determined by using Ohm's Law:

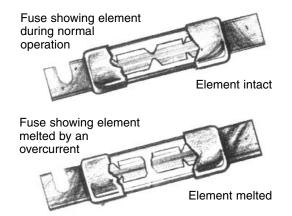
$$I_{SC} = \frac{VOLTS}{TOTAL OHMS}$$
$$I_{SC} = \frac{480}{0.02} = 24,000 \text{ amperes}$$

There are many specific ways that short-circuits (faults) may occur. Some of the more common are accidents, carelessness in the misuse of "fish tape", tools, etc., crossed phases, contamination, rodents, damaged insulation and unfused small conductors.

Overcurrent Protection Devices...fuses and circuit breakers

Fuses contain an element that acts like a conductor for the normal current flow. The element's ability to sense abnormal current is the basis for the amp rating of the fuse. When an overcurrent develops that exceeds the fuse rating, heat builds up inside the fuse and melts or "opens" the element. Once the element is melted and the arc extinguished, current flow stops.

When the overload or fault condition that caused the fuse to open is corrected, a proper replacement fuse restores the original dependable protection.




Circuit Breakers contain a resettable latch which acts like an "ON-OFF" switch for the normal current flow. When abnormal current flows through the circuit breaker, the latch trips, and the indicator on the outside of the circuit breaker moves into the "OFF" position. Once the overcurrent problem has been corrected, the indicator lever can be reset into the "ON" position, which simultaneously resets the latch inside the circuit breaker.



Breaker "ON"

Overcurrent and Overcurrent Protective Devices





Breaker "OFF"

Summary

It is obviously necessary to rate fuses and circuit breakers according to their ability to safely interrupt a given MAXIMUM value of short-circuit current flow.

Standard UL Fuse Interrupting Ratings*	
Class H	10,000
Class K	50,000, 100,000 or 200,000
Classes J, L, R, T, and CC	200,000
Class G	100,000

Standard UL Circuit Breaker Interrupting Ratings*	
5,000	42,000
7,500	50,000
10,000	65,000
14,000	85,000
18,000	100,000
22,000	125,000
25,000	150,000
30,000	200,000
35,000	

*Contact manufacturer for availability of ratings.

Figure 5

A specific fuse or breaker may be submitted for testing at one of the standard levels shown in Figure 5. The successful product testing results in "listing" of the product as having an "interrupting rating" (I.R.) at the level of test current. In other words, when a fuse or circuit breaker will safely interrupt developed energy at a specific value of short-circuit current, say 200,000 I_{rms}, the product manufacturer may place a UL logo and words similar to "Interrupting Rating 200,000 Amps A-C" on the product label. The product will interrupt any value of fault current up to 200,000 I_{rms} MAXIMUM.

When fuses and circuit breakers are properly applied within their interrupting rating, as required by N.E.C. 110.9, device opening during short-circuit current flow generates high levels of energy inside the devices.

EDISON current limiting fuses are designed to retain their high interrupting rating in normal use until caused to open and are then replaced with a new fuse.